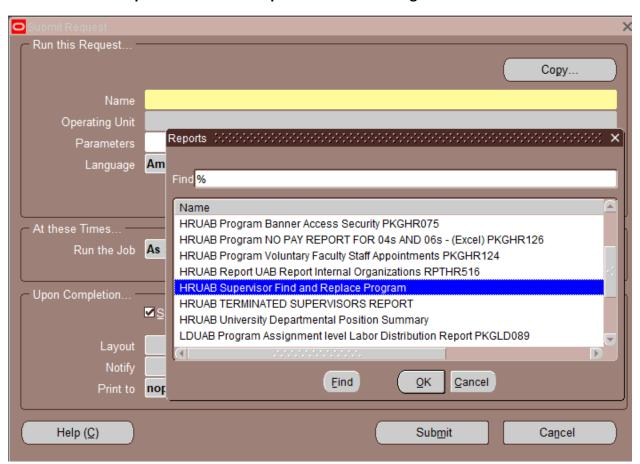
Update supervisor data in Oracle with the HRUAB Supervisor Find and Replace Program

The **HRUAB Supervisor Find and Replace Concurrent Program** allows mass supervisor updates in Oracle within an organization. The **HRUAB Supervisor Find and Replace Concurrent Program** is available under the **UAB HR Officer responsibility**.

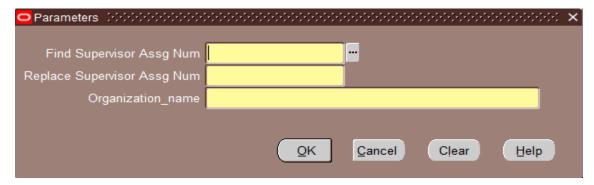
The purpose of this program is to allow supervisor updates for *ALL* employees assigned to a specific supervisor. This program should not be used to make partial changes in an Organization. This program will replace the supervisor for **ALL** assigned employees within an Organization. It is recommended to run the *HRUAB Ad hoc Supervisor Report* before and after changes are made.

UAB HR Officer > Run Reports > Submit Processes > Single Request

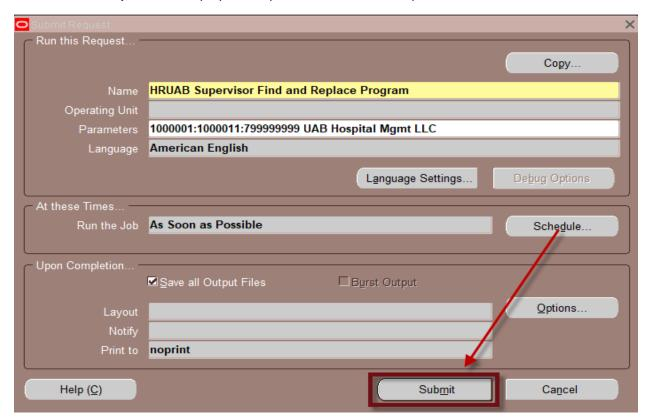
1. Select HRUAB Supervisor Find and Replace Concurrent Program from the LOV and click OK.



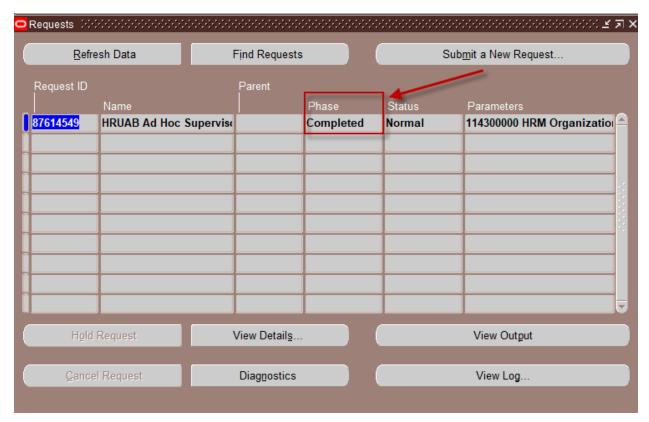
2. The **Parameters** box displays, enter parameters.



- Find Supervisor Assg Num field will list ALL active employees in Oracle
 - Select the supervisor that needs to be replaced
- Replace Supervisor Assg Num field will list ALL active employees in Oracle
 - Select the supervisor that will replace the individual selected in the Find Supervisor Assg
 Num field
- Organization_name will list organizations based on the end users HR Organizational Hierarchy as assigned in the Oracle system.
 - Select the Organization where the supervisor will replaced and click o.k.
- 3. The Submit Request now displays the report name and entered parameters, click Submit.



- 4. The Request window will open displaying the Request ID and Phase of the report.
- 5. Click on **Refresh Data** and when **Phase** displays **Completed**, the supervisor information has been updated in Oracle.



6. Rerun the HRUAB Ad hoc Supervisor Report to confirm changes have been made.